



BRAND IDENTITY






Table of Contents

DESCRIPTION3
LOGOS4
TYPOGRAPHY6
MINIMUM CLEAR SPACE7
LOGO SIZING8
LOGO VIOLATIONS9
COLOR PALETTE
PATTERNS
ICONS13



Who Are We?

TAGLINE	MISSION STATEMENT
TAGLINE	Our mission is to expand digital skills both in literacy and competency.

DESCRIPTION

The Tech Bar is a place for students, faculty, and staff to develop various digital skills and competencies. This is both a physical place located in St. Norbert College's ITS offices and a virtual place located at techbar.knight. domains.

We have both student workers and full time staff to help anyone who needs it with technology skills like creating a website, learning how to use the Google Suite apps, creating digital maps, or anything pertaining to the digital world.

Any student, faculty or staff member can either walk-in or make an appointment.

Additionally, we put on staff and faculty training two times per year in winter and summer at a Tech Bar Conference where we go hands on with the amazing processes and tools we have here at St. Norbert College.



Logos

The official logo of the Tech Bar is the phone logo. It is featured in the Norby logo as well.

The circle logo is to be used when appropriate on any Tech Bar materials such as a poster.

PHONE LOGO






CIRCLE LOGO





NORBY LOGO





Logos

The horizontal logo is to be used on any Tech Bar material where it seems fit.

The black and white logos are to be used when color cannot be used.

HORIZONTAL LOGO





BLACK AND WHITE











Typography

HEADINGS

SOURCE SANS PRO BLACK

ABCDEFGHIJKLMNOPQRSTUVWXYZ abcdefghijklmnopqrstuvwxyz

SOURCE SANS PRO BOLD

ABCDEFGHIJKLMNOPQRSTUVWXYZ abcdefghijklmnopqrstuvwxyz

SOURCES SANS PRO SEMIBOLD

ABCDEFGHIJKLMNOPQRSTUVWXYZ abcdefghijklmnopqrstuvwxyz

BODY

ROBOTO REGULAR

ABCDEFGHIJKLMNOPQRSTUVWXYZ abcdefghijklmnopqrstuvwxyz

ROBOTO LIGHT

ABCDEFGHIJKLMNOPQRSTUVWXYZ abcdefghijklmnopqrstuvwxyz

Sample Header

Sample Body Lorem ipsum dolor sit amet, consectetur adipiscing elit, sed do eiusmod tempor incididunt ut labore et dolore magna aliqua.



Minimum Clear Space

The 'e' in Tech Bar acts as the measurement in how much space should be around the logo at a minimum at all times.











Logo Sizing

Any of the Tech Bar logos should be at least their respective minimum sizes to preserve readability.

NORBY LOGO



PHONE LOGO



CIRCLE LOGO



HORIZONTAL LOGO





Logo Violations

Any of the Tech Bar logos should not be changed or used in any of the following ways.

RESIZING



Do not make it smaller than the minimum size

ADDITION OF ELEMENTS



Do not add any elements to the logo

REMOVAL OF ELEMENTS



Do not take out any elements to the logo

DISTORTION



Do not distort the logo in any way

DIFFERENT COLORS



Do not use a background color other than the four specified in this document

ROTATION



Do not rotate the logo



Color Palette

The following colors are the main shade with accent colors for the Tech Bar. The variations of color could be used for things such as a hover color.

ACCENT COLOR	#282828
MAIN COLOR	#434343
ACCENT COLOR	#595A5A
ACCENT COLOR	#757576







Color Palette

BACKGROUND COLORS

The following colors are to be used as background colors for the logo.














Patterns

The following pattern can be used with other Tech Bar branding.

This pattern is currently featured on the header image on the Tech Bar website







Icons

The following icons are to be used in conjunction with the services we provide at the Tech Bar.

All icons except the domains icon are from Font Awesome. Their associated Font Awesome name is underneath in italic.

The icons can be #40A2BA, #F2E24D, or #282828.





DOMAINS



ORGANIZATION paperclip



MAPPING map



video

DIGITAL GRAPHICAL MEDIA image



PRODUCTIVITY sticky-note